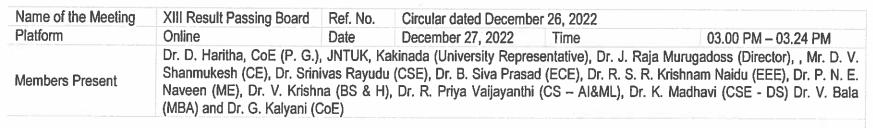
#### NADIMPALLI SATYANARAYANA RAJU INSTITUTE OF TECHNOLOGY (AUTONOMOUS)



SI. No. Points Discussed
The Director and other members of the welcomed Dr. D. Haritha, CoE (P.G.) University Representative, JNTUK,
Kakinada into the Result Passing Board team and subsequently Director introduced other members of the Board as well as the Controller of Examinations.
Subsequently, the Controller of Examinations presented the results of B.Tech. Semester V Regular (2020 – 2021
Admitted), B. Tech. Honors & B. Tech. (Minor with Specialization) and also the Industry Driven One Credit Courses. Also members briefed the LMS initiative and its impact on academic performance.
Further, the Controller of Examinations is requested to announce the results accordingly to the students.

G-Kelyani Prepared But 7/12/22

Approved By

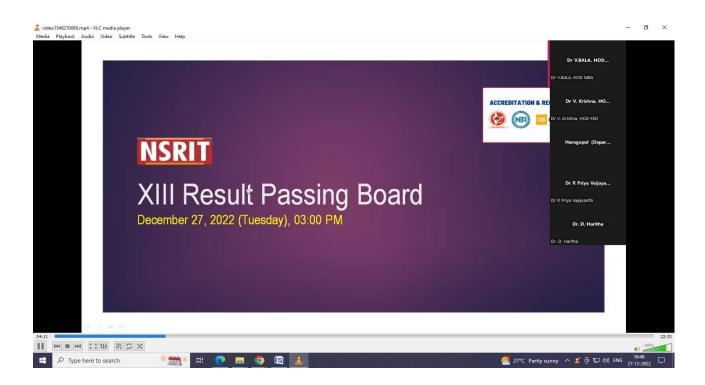
#### XIII Result Passing Board

#### Signature Statement

S. No.	Members Present	Designation	Signature
1	Dr. J. Raja Murugadoss	Director	RU 271 N
2	Dr. D. Haritha	CoE (P. G.), JNTUK, Kakinada (University Representative)	
3	Dr. G. Kalyani	Controller of Examinations, (Autonomous)	G Kalyanitela
4	Dr. R.S.R. Krishnam Naidu	HoD_EEE	BADONIA 27/12/22
5	Dr. P. N. E. Naveen	HoD_Mechanical Engineering	N Zalnin
6	Dr. B. Siva Prasad	HoD_ECE	Jule 27/12/22
7	Dr. V. Krishna	HoD_BSH	there zilvir
8	Dr. V. Bala	HoD_MBA	(Ox. V. Bale)
9	Dr. Srinivasa Rayudu	HoD_CSE	@ rolieb
10	Dr. R. Priya Vaijayanthi	HoD_CSE(AI & ML)	N. A.
11	Dr. K. Madhavi	HoD_CSE(Data Science)	202112/2000
12	Mr. D. V. Shanmukesh	HoD_Civil Engineering	Fr. P. Klyen

#### December 27, 2022

2



		sing Board						16
		ram (Semeste		Autonom	ous)			NCDIT
01	verall Pa	ss Percentag	е					NSRIT
No.	Program of S	Study		No. of S		No. of Students	No. of Students	Pass
				Registered	Appeared	Cleared all Courses		Percentage
1	Civil Engine			32	32	28	04	87.50
2	Complater	Science & Engineer	ing (CSE)	136	135	124	11	91.85
3	CSE (AI &	ML)		31	30	27	03	90.00
4	CSE (Data	Science)		35	34	32	02	94.12
5	ECE			135	134	127	07	94.78
6	EEE			32	32	25	07	78.13
7	Mechanica	I Engineering		67	66	56	10	84.85
		Overall Average I	Pass Percentage	468	463	419	44	90.50
S	emester	1	II		Ш		IV	v
Ove	rall Pass %	68.77	80.20	10:17	66.16	6 8	33.66	90.50
= ¥				, in the second se				
				0				

#### **ACCREDITATION & RECOGNITION**

1





# XIII Result Passing Board

December 27, 2022 (Tuesday), 03:00 PM

#### Members of the Result Passing Board

#### **Members Present**

- 1. Dr. J. Raja Murugadoss, Director
- 2. Dr. G. Kalyani, Controller of Examinations
- 3. Dr. Srinivas Rayudu, Chairperson, BoS (CSE)
- 4. Dr. R. Priya Vaijayanthi, Chairperson, BoS (CSE AI & ML)
- 5. Dr. B. Siva Prasad, Chairperson, BoS (ECE)
- 6. Dr. K. Madhavi, Chairperson, BoS (CSE Data Science)
- 7. Dr. P. N. E. Naveen, Chairperson, BoS (Mechanical Engineering)
- 8. Dr. R. S. R. Krishnam Naidu, Chairperson, BoS (EEE)
- 9. Dr. V. Krishna, Chairperson, BoS (Basic Sciences & Humanities)
- 10. Mr. D. V. Shanmukesh, Chairperson, BoS (Civil Engineering)
- 11. Dr. V. Bala, Chairperson, BoS (MBA)

#### **University Nominee**

1. Dr. D. Haritha, CoE (P.G.), JNTUK, Kakinada (University Representative)

2





#### Agenda

▶ B. Tech. Semester V (Admitted during the Academic Year 2020 – 2021) – Regular

## Result Passing Board U. G. Program (Semester V under Autonomous) – 2020 Admitted Batch Department of Civil Engineering

No.	Course Title	No. of Students Registered	No. of Students Appeared	No. of Students Passed	No. of Students Failed	Appeared Pass %
1	Structural Analysis	32	32	28	4	87.50
2	Design of Reinforced Concrete Elements	32	32	32	0	100.00
3	Foundation Engineering	32	32	31	1	96.88
4	Construction Equipment Automation	32	32	32	0	100.00
5	Open Elective - I	32	32	29	3	90.62
6	Drawing of Reinforced Concrete Structures	32	32	32	0	100.00
7	Irrigation Design and Drawing	32	32	32	0	100.00
8	MOOCs	32	32	32	0	100.00
9	Intellectual Property Rights and Patents (MC)	32	32	32	0	100.00
10	Summer Internship - I	32	32	32	0	100.00
11	Technical Paper Writing (AC)	32	32	32	0	100.00
	Overall Pass Percentage	32	32	28	04	87.50

4

## Result Passing Board U. G. Program (Semester V under Autonomous) Department of Computer Science and Engineering

No.	Course Title	No. of Students Registered	No. of Students Appeared	No. of Students Passed	No. of Students Failed	Appeared Pass %
1	Java Programming	136	135	129	6	95.56
2	Computer Networks	136	136	135	1	99.26
3	Artificial Intelligence	136	136	136	0	100.00
4	Object Oriented Analysis and Design	136	135	128	7	94.81
5	Open Elective - I	136	135	134	1	99.25
6	Java Programming Laboratory	136	136	136	0	100.00
7	Computer Networks Laboratory	136	136	136	0	100.00
8	MOOCs	136	136	136	0	100.00
9	Intellectual Property Rights and Patents (MC)	136	136	136	0	100.00
10	Summer Internship - I	136	136	136	0	100.00
11	Technical Paper Writing (AC)	136	136	136	0	100.00
	Overall Pass Percentage	136	135	123	11	91.85

5

## Result Passing Board U. G. Program (Semester V under Autonomous) Department of Computer Science and Engineering (AI & ML)

No.	Course Title	No. of Students Registered	No. of Students Appeared	No. of Students Passed	No. of Students Failed	Appeared Pass %
1	Theory of Computation	31	31	28	3	90.32
2	Artificial Intelligence	31	30	30	0	100.00
3	High Performance Computing	31	30	30	0	100.00
4	Cloud Computing Essentials	31	30	30	0	100.00
5	Open Elective - I	31	31	31	0	100.00
6	Artificial Intelligence Laboratory	31	31	31	0	100.00
7	APP Development Laboratory	31	31	31	0	100.00
8	MOOCs	31	31	31	0	100.00
9	Intellectual Property Rights and Patents (MC)	31	31	31	0	100.00
10	Summer Internship - I	31	31	31	0	100.00
11	Technical Paper Writing (AC)	31	31	31	0	100.00
	Overall Pass Percentage	31	30	27	03	90.00

6

## Result Passing Board U. G. Program (Semester V under Autonomous) Department of Computer Science and Engineering (DS)

No.	Course Title	No. of Students Registered	No. of Students Appeared	No. of Students Passed	No. of Students Failed	Appeared Pass %
1	Theory of Computation	35	35	34	1	97.14
2	Big Data	35	34	34	0	100.00
3	Machine Learning	35	35	33	2	94.29
4	Mobile Computing	35	35	35	0	100.00
5	Open Elective - I	35	35	35	0	100.00
6	Machine Learning Laboratory	35	35	35	0	100.00
7	Big Data Laboratory	35	35	35	0	100.00
8	MOOCs	35	35	35	0	100.00
9	Intellectual Property Rights and Patents (MC)	35	35	35	0	100.00
10	Summer Internship - I	35	35	35	0	100.00
11	Technical Paper Writing (AC)	35	35	35	0	100.00
	Overall Pass Percentage	35	34	32	02	94.12

7

## Result Passing Board U. G. Program (Semester V under Autonomous) Department of Electronics and Communications Engineering

No.	Course Title	No. of Students Registered	No. of Students Appeared	No. of Students Passed	No. of Students Failed	Appeared Pass %
1	Analog and Digital Communications	135	134	134	0	100.00
2	Linear and Digital Integrated Circuit Applications	135	134	131	3	97.76
3	Antennas and Wave Propagation	135	134	130	4	97.01
4	Electronics Measurements and Instrumentation	135	134	131	3	97.76
5	Open Elective - I	135	134	133	1	99.25
6	Analog & Digital Communications Laboratory	135	134	134	0	100.00
7	Linear & Digital IC Applications Laboratory	135	134	134	0	100.00
8	Fundamentals of Internet of Things (SOC)	135	135	135	0	100.00
9	Intellectual Property Rights and Patents (MC)	135	135	135	0	100.00
10	Summer Internship - I	135	135	135	0	99.25
11	Technical Paper Writing (AC)	135	135	135	0	100.00
	Overall Pass Percentage	135	134	127	07	94.78

8

## Result Passing Board U. G. Program (Semester V under Autonomous) Department of Electrical and Electronics Engineering

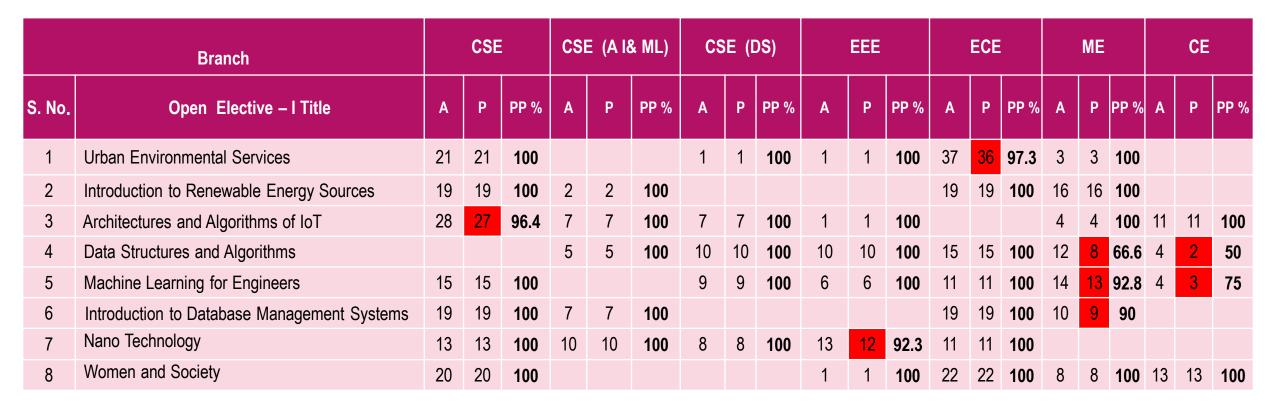
No.	Course Title	No. of Students Registered	No. of Students Appeared	No. of Students Passed	No. of Students Failed	Appeared Pass %
1	Power Distribution and Distributed Generation	32	32	28	4	87.50
2	Power Electronics	32	32	30	2	93.75
3	Digital System Design	32	32	26	6	81.25
4	Digital Control Systems	32	32	31	1	96.88
5	Open Elective - I	32	32	31	1	96.87
6	Digital System Design Lab	32	32	32	0	100.00
7	Power Electronics Lab	32	32	32	0	100.00
8	MOOCs	32	32	32	0	100.00
9	Intellectual Property Rights and Patents (MC)	32	32	32	0	100.00
10	Summer Internship - I	32	32	32	0	100.00
11	Technical Paper Writing (AC)	32	32	32	0	100.00
	Overall Pass Percentage	32	32	25	07	78.13

9

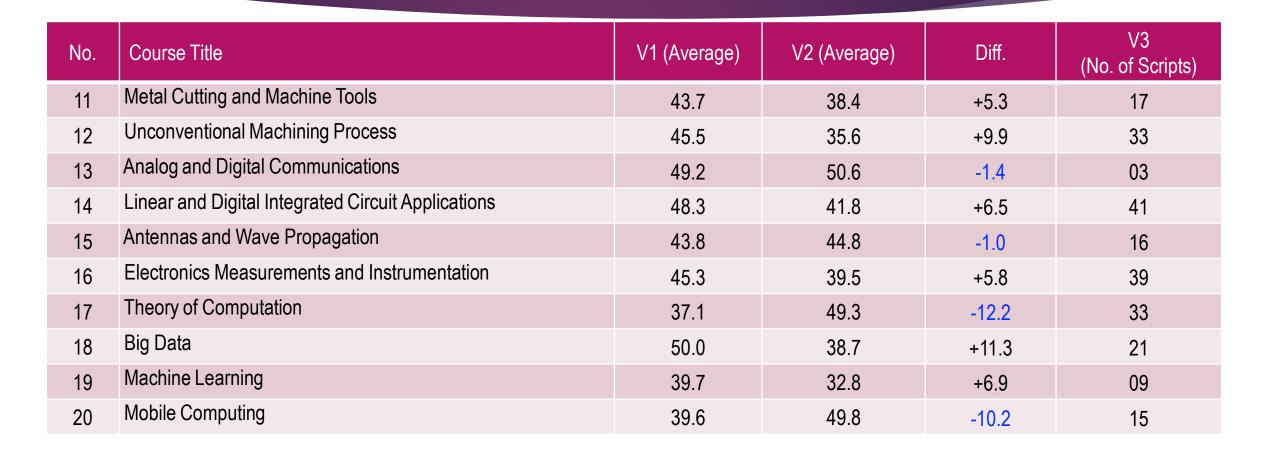
#### Result Passing Board U. G. Program (Semester V under Autonomous) Department of Mechanical Engineering

No.	Course Title	No. of Students Registered	No. of Students Appeared	No. of Students Passed	No. of Students Failed	Appeared Pass %
1	Dynamics of Machinery	67	67	60	7	89.55
2	Design of Machine Elements - I	67	67	61	6	91.04
3	Metal Cutting and Machine Tools	67	67	65	2	97.01
4	Unconventional Machining Process	67	67	63	4	94.03
5	Open Elective - I	67	67	61	6	91.04
6	Dynamics of Machinery Lab	67	66	66	0	100.00
7	Metal Cutting and Machine Tools Lab	67	66	66	0	100.00
8	MOOCs	67	67	67	0	100.00
9	Intellectual Property Rights and Patents (MC)	67	67	67	0	100.00
10	Summer Internship - I	67	67	67	0	100.00
11	Technical Paper Writing (AC)	67	67	67	0	100.00
	Overall Pass Percentage	67	66	56	10	84.85

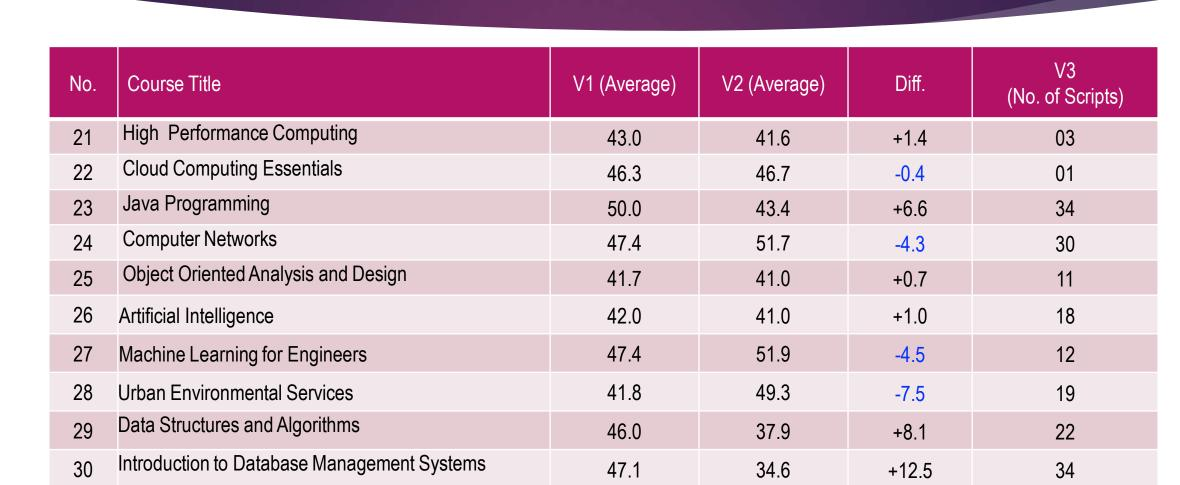
## Result Passing Board U. G. Program (Semester V under Autonomous) Overall Summary of Open Elective – I (Branch – wise and Course – wise)



No.	Course Title	V1 (Average)	V2 (Average)	Diff.	V3 (No. of Scripts)
1	Structural Analysis	37.1	39.7	-2.6	03
2	Design of Reinforced Concrete Elements	45.3	45.5	-0.2	06
3	Foundation Engineering	48.4	42.0	+6.4	10
4	Construction Equipment Automation	47.5	48.2	-0.7	06
5	Power Distribution and Distributed Generation	37.0	40.5	-3.5	03
6	Power Electronics	47.6	32.6	+15.0	21
7	Digital System Design	33.7	26.5	+7.2	11
8	Digital Control Systems	48.8	52.2	-3.4	09
9	Dynamics of Machinery	42.0	38.6	+3.4	13
10	Design of Machine Elements - I	35.1	36.6	-1.5	10



13

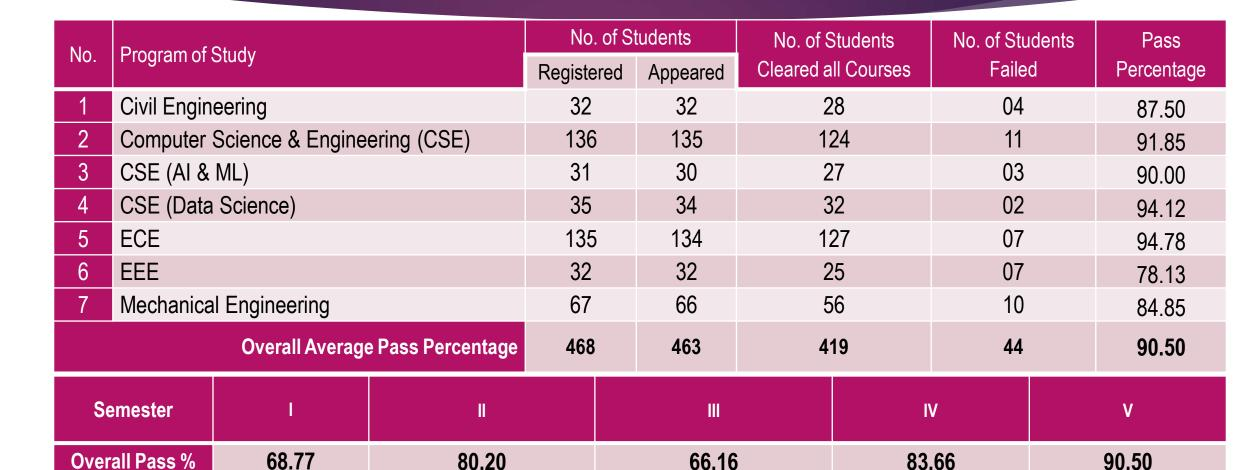


14



No.	Course Title	V1 (Average)	V2 (Average)	Diff.	V3 (No. of Scripts)
31	Architectures and Algorithms of IoT	46.1	51.8	-5.7	07
32	Introduction to Renewable Energy Sources	42.1	47.5	-5.4	05
33	Nano Technology	35.6	49.7	-14.1	40
34	Women and Society	49.5	39.0	+10.5	35

#### Result Passing Board U. G. Program (Semester V under Autonomous) Overall Pass Percentage



16

Result Passing Board U. G. Program (Semester V under Autonomous) Detention, Course – Wise Detention, Condonation, Malpractice List

No.	Program of Study	Detention & Discontinued	Condonation	Malpractice	Course - Wise	Absentees
1	Civil Engineering	01	03			
2	Computer Science & Engineering (CSE)	03	08			01
3	CSE (AI & ML)	01	04			01
4	CSE (Data Science)	-	02	01 (Single Course)	NIL	
5	ECE	03 + (01) Discontinued	03			01
6	EEE	02	01			
7	Mechanical Engineering	-	11			
	Total	11	32	01		03

17

Result Passing Board U. G. Program (Semester V under Autonomous) B. Tech. Honors & Minor with Specialization

Thrust Areas of B.Tech. (Honors)

No.	Branch	Thrust Areas
1	Civil Engineering	Smart Cities
2	Computer Science & Engineering (CSE)	High Performance Computing
3	CSE (AI & ML) & CSE (Data Science)	Data Analytics
4	ECE	VLSI System Design
5	EEE	Smart Electrical Vehicles
6	Mechanical Engineering	Advanced Thermal Systems

18

NSRIT

Thrust Areas of B.Tech. (Minor with Specialization)

No.	Branch	Thrust Area
1	Civil Engg., EEE, Mechanical Engg. & ECE	Machine Learning and Deep Learning

#### Result Passing Board U. G. Program (Semester V under Autonomous) B. Tech. Honors

No.	Honors	Title of the Course	V Semester		IV Semester	
			Registered	Completed	Registered	Completed
1	Civil Engineering	Architecture and Town Planning	03	03	03	03
2	Computer Science & Engineering (CSE)	GPU Architecture and Programming	12	12	12	12
3	CSE (AI & ML)	Recommender Systems	03	03	03	03
4	CSE (Data Science)	Recommender Systems	01	01	01	01
5	ECE	Hardware Modelling using Verilog	12	12	12	12
6	EEE	Electric Vehicle Technologies	03	02	03	03
7	Mechanical Engineering	-	-		04	0
Total		34	33	38	34	
Overall Average Pass Percentage			97.	05	89.	47

Result Passing Board U. G. Program (Semester V under Autonomous) B. Tech. Minor with Specialization



No.	Honors Title of the Course	V Semester		IV Semester		
			Registered	Completed	Registered	Completed
1	Civil Engineering	Machine Learning with Python	02	02	02	02
2	ECE		10	07	12	10
3	EEE		02	02	03	02
4	Mechanical Engineering		04	03	06	04
Total			18	14	23	18
Overall Average Pass Percentage			77.77		78.26	

## Result Passing Board U. G. Program (Semester V under Autonomous) Industry Driven Courses



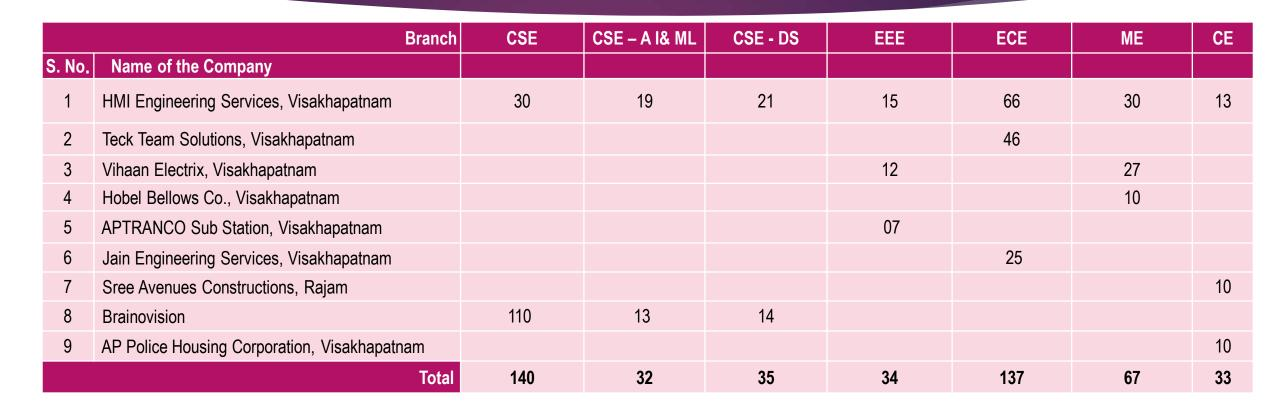
No.	Branch	Title of the Course	V Semester		IV Semester	
		V Semester	Registered	Completed	Registered	Completed
1	Civil Engineering	'C' Programming	32	32	-	-
2	Computer Science & Engineering (CSE)	Java Programming	103	103	75	75
3	CSE (AI & ML)	Python Programming	32	31	19	18
4	CSE (Data Science)	Python Programming	35	35	20	20
5	ECE	Industrial Automation (PLC & SCADA)	63	63	65	63
6	EEE	Industrial Automation (PLC & SCADA)	34	32	34	32
7	Mechanical Engineering	Industrial Robotics	50	50	54	54
	Total			346	267	262
Overall Average Pass Percentage			99	.14	98.	12

Industries offering the courses through offline mode (8 Hours /Week preferably on Saturday) – 120 Hours Approx.

Centre of Excellence for Maritime and Ship Building (CEMS) in association with their industry partners Siemens, Kuka

HMI Engineering Services

#### Result Passing Board U. G. Program (Semester V under Autonomous) Summer Internship - I



22



23

# **Thank You**